

"A Comparative Study of Dashamoola Yog Basti and Dashamoola Sidha Kshir Pan in Udavarta Yonivyapad"

Vd. Nishigandha Sameer Pol

Assistant professor, Streerog avum prasutitantra, Y.m.t.a.m.c

Submitted: 10-07-2022	Accepted: 21-07-2022

I. INTRODUCTION :-

In 21st century humans have achieved heights of success, wealth and prosperity but got defeated by health. Changaing lifestyle has greatly affected health of women. For the well being of society, women health plays a very important role.

x§ÉÏ ÌWû qÉÔsÉqÉÉmÉirÉÉlÉÉÇ x§ÉÏ ÌWû U¤|iÉÏ UͤÉiÉÉ | xÉuÉï ÉqÉÉhÉÉÇ mÉëjÉqÉÇ aÉ×WûxjÉiuÉÌlÉÎlSiÉqÉ || A. xÉÇ. zÉÉ. 2/40

In today's stressful modern life style, women's health is having prime importance for the well being of family and society. Herreproductive life

and her career is affected by physical and physiological disturbances. Lack of proper nutritious diet, stress, fast life and giving least importance to dinacharya rutucharya

giving least importance to dinacharya, rutucharya and diet regimen etc. leads to tridoshavriddhi where vitiated vata dosha gives rise to diseases of yoni.

lÉ ÌWû uÉÉiÉÉSØiÉå rÉÉåÌIÉIÉÉïUÏhÉÉÇ xÉÇmÉëSÕwrÉÌiÉ | zÉqÉÌrÉiuÉÉ iÉqÉlrÉxrÉ MÑürÉÉï¬ÉåwÉxrÉ pÉåwÉeÉqÉ || cÉ. ÍcÉ. 30/115,116 2

In reproductive phase of a women, menstruation is one of the physiological process. Apanavata is the governing force of menstruation, its vitiation gives rise to many diseases like yonivyapad's, Udavarta being one among them. Here, painful menstrutation symptom cardinal of is а Udavarta Yonivyapadwhich is caused due to vitiation of vata moving in viloma gati. Dysmenorrhoea which causes painful expulsion of artava is similar to Yonivyapad Udavarta explained in Ayurveda.Normal function of Apana Vayu is the expulsion of artava without any discomfort.Upward or reverse direction of raja leading to painful menstruationis caused due to vikruti in Apan Vayu.

uÉåaÉÉåSÉuÉiÉïlÉɱÉåÌlÉqÉÑSÉuÉiÉïrÉiÉåÅÌl ÉsÉ:

xÉÉÂaÉÉiÉÉï UeÉ: M×ücNåûhÉÉåSÉuÉרÉÇÌuÉqÉÑcgÉÌiÉ

AÉiÉïuÉå xÉÉluÉqÉÑ£åü iÉÑ iÉi¤ÉhÉÇ sÉpÉiÉå xÉÑZÉqÉç

UeÉxÉÉå aÉqÉlÉÉSÕkuÉïÇ ¥ÉårÉÉåSÉuÉÌiÉïlÉÏ oÉÑkÉæ:

cÉ.ÍcÉ.30/

One of the most frequent gynaecological complain Dysmenorrhoea. Its frequency is has socioeconomic importance because the patients are often incapacitated from work from one or more days during each period associated with complaints like nausea, vomiting, backache, diarrhoea, giddiness and fainting. To maintain the healthy reproductive phase and to improve the quality of life in women, it is the need of an hour to treat women with an effective remedy having minimal or no side effects. The correction of Vatadosha which is the root cause for all the Yonivypads is basically, the treatment protocol for Udavarta Yonivyapad. Basti is primararily the important chikitsa for vata vyadhi according to Ayurveda and basti karma and sanshodhan chikitsa have been described in ancient texts for Udavarta yonivyapada.

ESÉuÉ×[…]ÉÉrÉÉqÉÉlÉÔmÉqÉÉÇxÉUxÉÉ: ¤ÉÏUÇ xuÉåSÉå SzÉqÉÔsȨ́ÉuÉ×iÉÉYuÉÉjÉMüsMüÍxÉkS¶É xlÉåWû: mÉÉlÉÉlÉÑuÉÉxÉlÉÉå[…]ÉUuÉÎxiÉwÉÑ

A.xÉÇ.E.39/42

In Ayurveda, for the management of vata, basti is considered as paramaushadha, as it is the closest path to reach pakvashaya than other treatment procedures and it is the treatment modality mentioned in all types of yonivyapad.

Dashamoola is considered as best vatahara, when processed with ksheera acts as bruhana.Viloma gati



of vata is responsible for udavartini yonivyapad, Dashamoola does vatanulomana.

AIM AND OBJECTIVE

> Aims :-

1) To conduct a clinical and comparative study to find out the efficacy of dashamoola yog basti and dashamoola sidha kshir pan in Udavarta yonivyapada

Objectives:-

• To find out the efficacy of Dashamoola yog basti in Udavarta yonivyapada.

• To find out the efficacy of Dashamoola sidha kshir pan in Udavarta yonivyapada.

• To frame a clinical picture ofUdavarta yonivyapad with the help of granthokta references.

MaterialsAndMethods:-

While conducting this project the material and methodology used as follows :-

Plan of work -

The proposed study was done in three levels.

Level 3 :- Clinical trial PLAN OF WORK :-

Preparation of drug

Authentification & standardization of drug

Selection of patients randomly having Udavarta yonivyapad

Level 1 :- LITERARY REVIEW.

• **Literary source** –Literary review of ayurvedic text and samhitas was done thoroughly.

References of Udavarta Yonivyapada were collected from Laghutrayi and Brihattrayi.Especially references from Charak, Sushrut, Ashtangaasangaraha and Ashtangaahridayam were collected and compiled

• Detail concepts of Udavarta yonivyapada are compared with Dysmenorrhoea from modern medicine books, previous done research journals and internet.

• Level 2 :- Drug Authentication and standardization

• Raw material of drug dashamoola was collected from market source.

1) Drug authentication of all raw ingredients of Dashamoola was done.

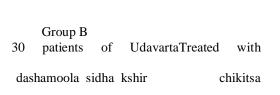
2) Finished product standardization was done by using as per API.



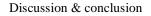
International Journal of Pharmaceutical Research and Applications Volume 7, Issue 4 July-Aug 2022, pp: 546-564 www.ijprajournal.com ISSN: 2456-4494

Inform & written consent will be taken

Group A 30 patients of Udavarta yonivyapad yonivyapad Treated with Dashamoola yog basti pan chikitsa



Observation, data collection & statistical evaluate



SELECTION OF PATIENTS :- - Patients were randomly selected.

SAMPLING PLAN :-

Sampling of patients of inclusion criteria was selected by random sampling. The patients were divided into two groups.

Group A -30 no.of patients were treated with Dashamoola yog basti

Group B - 30 no. of patients were treated with Dashamoola sidha kshir pan

- All the sign and symptoms of the patients were noted before and after treatment keenly.

Selection criteria:-

1)Criteria for inclusion:-

- Patients coming with chief complain of painful menses.
- Pain along with scanty or average amount of menses.
- Age group between 15-30 years.
- Patients with intrauterine contraceptive devices.

2)Criteria for exclusion:-

- Patients below 15 years and above 30 years.
- Patients with chronic illness.
- Menorrhagia.
- Any uterine pathology fibroid, adenomyosis, endometriosis etc.

3) Withdrawal criteria:-

- 1. If patients develop any adverse effect.
- 2 .If patient is not responding to treatment and aggrevation of symptoms.

3. If patient refuses to continue with the treatment.

4)Diagnostic criteria:-

Signs & symptoms

- Pain
- Duration of pain
- Aartav praman
- Aartav strav avadhi
- Shrama
- Vankshan,kati and janu shool



INVESTIGATION -

1) Laboratory investigations were carried out before and after treatment to rule out anyother pathological conditions as well as to record any specific change by the treatment.

2) **Haematological:-** routine hematological examinations like total leucocytes count, differential count, hemoglobin percent.

3) **Urine:-** routine and microscopic examination.

4) **Sonography (u.s.g.):-** for uterine and adenexal study if needed to rule out any pathology or lesion.

<u>Dashamoola kwath</u>:- Final product of Dashamoola kwatha prepared from authenticated and standardized raw content as per API guidelines. Dashamoola kwatha was used as trial drug for preparation of niruha basti and bala taila for anuvasan basti in yog basti.(450ml niruha , 60ml anuvasan) for 8 days alternately.

<u>Dashamoola sidha kshir</u> : Final product of Dashamoola sidha kshir prepared from authenticated and standardized raw content as per API guidelines. Dashamoola sidha kshir was used as trial drug for Pan in the dose of 250ml, once a day in the morning for 8 days.

	Group A	Group B			
Drug	Dashamoola kwath niruha & bala tail anuvasan basti	Dashamoola sidha kshir pan			
Dose	450 ml (niruha basti) 60 ml(anuvsan basti)	250 ml per day			
Route	Rectal (yog basti)	Orally			
Duration	Yog basti 08 days for three menstrual cycles	Continue till 8 days for three menstrual cycles			
Time period	At 20 th day of menstrual cycle	At 20 th day of menstrual cycle			

A. TRIAL DRUG :-

Method of drug administration-

CRITERIA OF ASSESSMENT :

Effect of Dashamoola yog basti and Dashamoola sidha kshir pan was assessed on the basis of following criteria, before and after treatment.

Criteria	0	1	2	3
Severity of	Menstruation is	Menstruation is	Menstruation is	Menstruation is
pain	not painful and	painful and daily	painful and daily	painful, she
	daily activity	activity not affected.	activity affected.	cannot do even
	unaffected	No analgesic	Analgesic drug	her normal
		Required.	were	routine work and
			Needed.	has to absent
				from class /
				office during
				menses. Had to
				take analgesic but
				Poor effect.
Duration of	No pain in	Pain persist less than	Pain continue for	Pain continue
pain	menstruation	12 hours	12 -24hours	more than 24
				hours
Artava	6 – 7 pads/cycle	4 – 5 pads/cycle	2 – 3 pads/cycle	Spotting or 1
pramana				pad/cycle
(by no of pad)				
Artavasrava	Duration of	Duration of menses 3	Duration of menses	Duration of



avadhi	menses 4 – 7 days.	days.	2 days.	menses 1 day
Shrama (fatigue)	No shrama	Fatigue by single extra work other than daily routine.	Fatigue by normal daily routine	Severe fatigue even without work.
Vankshana shula (tenesmus of the bladder), kati shula and janu shula	No pain	Presence of all 03 < 1 hour / 02 features < 6 hrs / 01 feature < 12 hrs	1-2 hrs/ 02 features	Presence of all 03 > 2 hrs / 02 features 12-24 hrs./ 01 feature > 24 hrs.

General evaluating scale:-

- 0- absence of symptoms
- 1 -mild
- 2 -moderate
- 3-severe

II. OBSERVATIONS ANDRESULT

Assesment criteria-

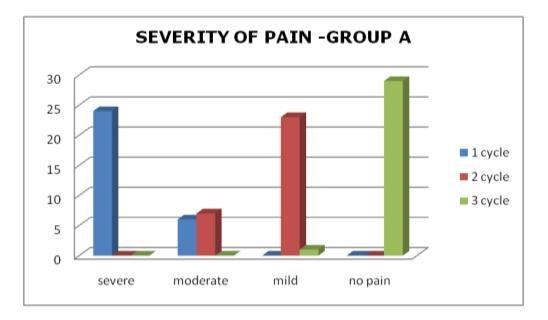
> Severity of pain-

Criteria	0	1	2	3
Severity of pain	Menstruation is not painful and daily activity unaffected	Menstruation is painful and daily activity not affected. No analgesic Required.	Menstruatio n is painful and daily activity affected. Analgesic drug were Needed.	Menstruation is painful, she cannot do even her normal routine work and has to absent from class / office during menses. Had to take analgesic but Poor effect.

SEVERITY OF PAIN- GROUP A

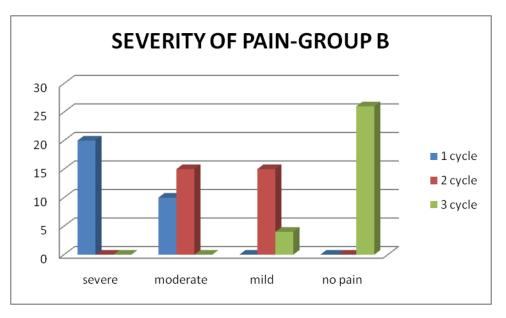
	1 cycle	2 cycle	3 cycle
severe	24	0	0
moderate	6	7	0
mild	0	23	1
no pain	0	0	29





SEVERITY OF PAIN- GROUP B

	1 cycle	2 cycle	3 cycle
severe	20	0	0
moderate	10	15	0
mild	0	15	4
no pain	0	0	26



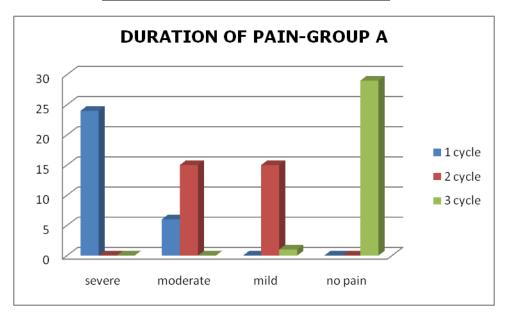


Duration of pain

Criteria	0		1	2	3
Duration of pain	No pain menstruation	in	Pain persist less than 12 hours	Pain continue for 12 -24hours	Pain continue more than 24 hours

DURATION OF PAIN -GROUP A

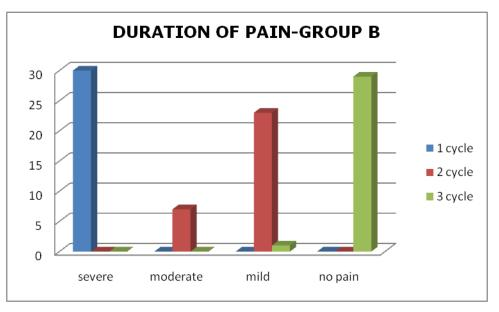
	1 cycle	2 cycle	3 cycle
severe	24	0	0
moderate	6	15	0
mild	0	15	1
no pain	0	0	29



DURATION OF PAIN - GROUP B

	1 cycle	2 cycle	3 cycle
severe	30	0	0
moderate	0	7	0
Mild	0	23	1
no pain	0	0	29





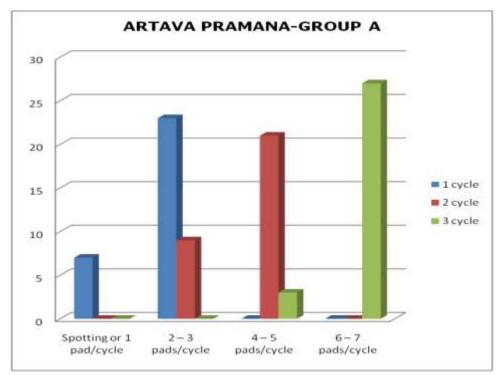
Artava pramana \triangleright

Criteria	0	1	2	3
Artava pramana (by number of pad)	6 – 7 pads/cycle	4 – 5 pads/cycle	2 – 3 pads/cycle	Spotting or 1 pad/cycle

ARTAVA PRAMANA - GROUP A

	1 cycle	2 cycle	3 cycle
Spotting or 1 pad/cycle	7	0	0
2 – 3 pads/cycle	23	9	0
4 – 5 pads/cycle	0	21	3
6 – 7 pads/cycle	0	0	27

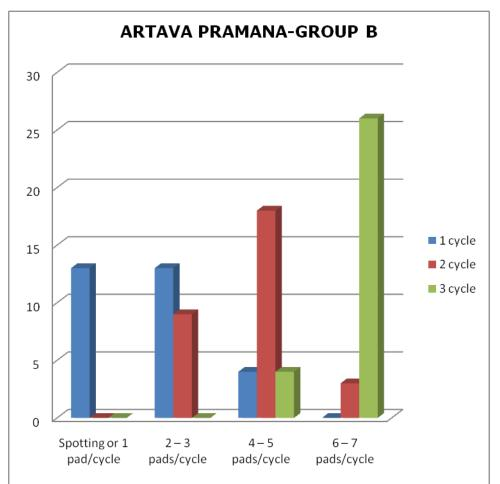




ARTAVA PRAMANA – GROUP B

	1 cycle	2 cycle	3 cycle
Spotting or 1 pad/cycle	13	0	0
2 – 3 pads/cycle	13	9	0
4 – 5 pads/cycle	4	18	4
6 – 7 pads/cycle	0	3	26





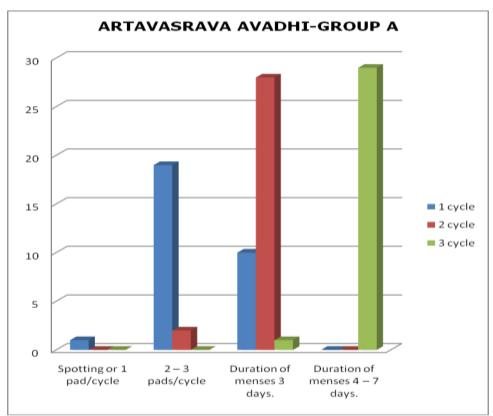
Artavastrava avadhi

Criteria	0	1	2	3
Artavastrava	Duration of	Duration of menses 3	Duration of menses	Duration of menses 1
avadhi	menses 4 – 7	days.	2 days.	day
	days.			

ARTAVASTRAVA AVADHI- GROUP A

	1 cycle	2 cycle	3 cycle
Spotting or 1 pad/cycle	1	0	0
2 – 3 pads/cycle	19	2	0
Duration of menses 3 days.	10	28	1
Duration of menses 4 – 7 days.	0	0	29

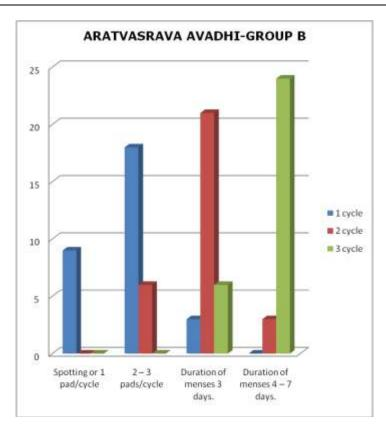




ARTAVASTRAVA AVADHI- GROUP B

	1 cycle	2 cycle	3 cycle
Spotting or 1 pad/cycle	9	0	0
2 – 3 pads/cycle	18	6	0
Duration of menses 3 days.	3	21	6
Duration of menses 4 – 7 days.	0	3	24





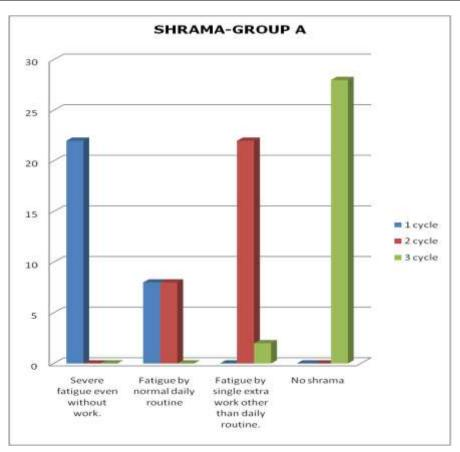
> <u>Shrama</u>

Criteria	0	1	2	3
Shrama (fatigue)	No shrama	č .	Fatigue by single extra work other than daily routine.	Severe fatigue even without work.

SHRAMA- GROUP A

	1 cycle	2 cycle	3 cycle
Severe fatigue even without work.	22	0	0
Fatigue by single extra work other than daily routine.	8	8	0
Fatigue by normal daily routine	0	22	2
No shrama	0	0	28

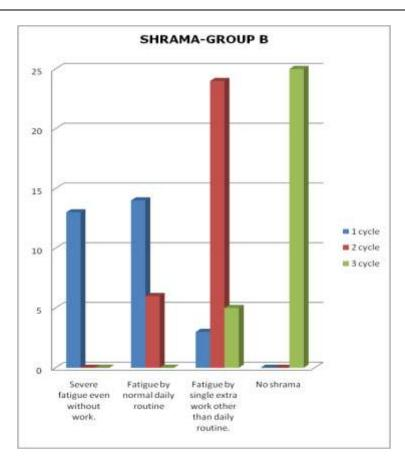




SHRAMA – GROUP B

	1 cycle	2 cycle	3 cycle
Severe fatigue even without work.	13	0	0
Fatigue by single extra work other than daily routine.	14	6	0
Fatigue by normal daily routine	3	24	5
No shrama	0	0	25





> Vankshana shula, kati shula and janu shula

Criteria	0	1	2	3
	No	Presence of all $03 < 1$	Presence of all 03	Presence of all $03 < 2$
Vankshana shula	pain	hour / 02 features < 6	1-2 hrs/ 02 features	hrs / 02 features 12-24
, kati shula and		hrs / 01 feature < 12	6-12 hrs/ 01 feature	hrs./ 01 feature > 24 hrs.
janu shula		hrs	> 12 hrs.	


General evaluating scale:-

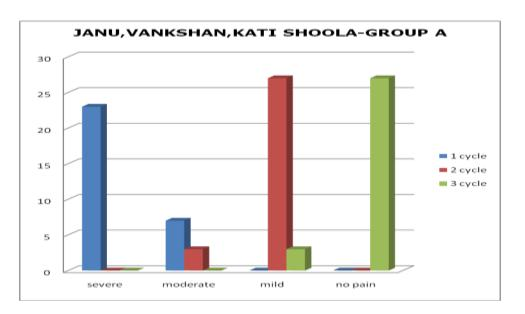
- 0- absence of symptoms
- 1 -mild
- 2 -moderate
- 3-severe

JANU, VANKSHAN, KATI SHOOLA- GROUP A

	1 cycle	2 cycle	3 cycle
severe	23	0	0
		-	-
moderate	7	3	0
mild	0	27	3

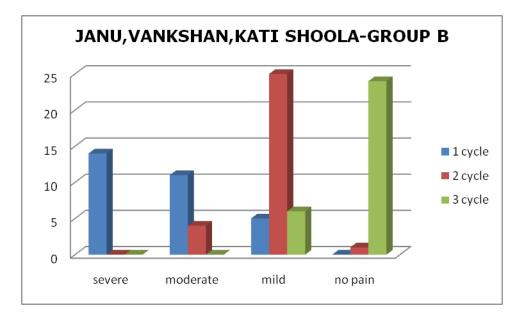






JANU, VANKSHAN, KATI SHOOLA- GROUP B

	1 cycle	2 cycle	3 cycle
severe	14	0	0
moderate	11	4	0
mild	5	25	6
no pain	0	1	24





III. DISCUSSION

In present study, discussion on observations and result is done to make conclusion.

Discussion on "A COMPARATIVE STUDY OF DASHAMOOLA YOG BASTI AND DASHAMOOLA SIDHA KSHIR PAN IN UDAVARTA YONIVYAPAD"

is done according to literary review, drug, plan of work, observations.

1. <u>Discussion on Literary review</u>

Description about Udavarta Yonivyapada is mentioned in Samhitas like Charak, Sushrut, Ashtanga Sangaraha, Ashtanga Hriday, Yogratnakar and Madhavnidan.

Hetu of Udavarta Yonivyapada

<u>Ahar :-</u>

vata vruddhikar ahar like, hot, astringent, less, dry and limited meals, sheeta, ruksha padartha sevan,Katu,Tikta,Kashay rasatmak ahar sevan, etc. leads to vitiation of vata.

<u>Vihar</u> :-

suppression of natural urges, or induction of natural urges artificially, staying up at nights, loud speeches, overworking ,over thinking, over exercising, over indulgence with sex, etc.

Without vata yoni never gets dushit. So dushta Apan vayu is responsible for Yonivyapada.

<u>Samprapti</u>

Charak has decribed, due to movement of natural urges in reverse direction, the aggrevated vayu dosha(apan vayu) moving in reverse direction fills yoni. Apan vayu dushti gets sthansamshray in Yonipradesha causing yoni seized with pain, initially throws or pushes the raja upwards, then discharge it with great difficulty. In this condition the raja moves upwards or in reverse direction, hence it is termed as Udavarta yonivyapada. uÉåaÉÉåSÉuÉiÉïlÉɱÉåÌlÉqÉÑSÉuÉiÉïrÉiÉåÅÌl ÉsÉ: xÉÉÂaÉÉiÉÉï UeÉ: M×ücNåûhÉÉåSÉuÉ×[·]ÉÇÌuÉqÉÑcgÉÌiÉ AÉiÉïuÉå xÉÉluÉqÉÑ£åü iÉÑ iÉi¤ÉhÉÇ sÉpÉiÉå xÉÑZÉqÉç UeÉxÉÉå aÉqÉlÉÉSÕkuÉïÇ ¥ÉårÉÉåSÉuÉÌiÉïlÉÏ oÉÑkÉæ:

cÉ.ÍcÉ.30/25,26

<u>Chikitsa</u>

Following are the local and oral treatments for Udavarta Yonivyapada.

1. Basti – Anuvasana basti, Niruha basti, Sidha kshir basti.

oÉÎxiÉlÉÉ SÏrÉiÉå CÌiÉ oÉÎxiÉ: A.™.xÉÔ.19/1

oÉÎxiÉÍpÉSÏïrÉiÉå rÉxqÉÉiÉç iÉxqÉÉiÉ oÉÎxiÉËUÌiÉ xqÉ×iÉ: zÉÉ.E.zÉÇ.5/1

2. Shodhana – Virechana.

iɧÉ SÉåwÉ WûUhÉÇ AkÉÉåpÉÉaÉqÉç ÌuÉUåcÉlÉ xÉÇ¥ÉMÇü EpÉrÉÇ uÉÉ zÉUÏUqÉsÉ ÌuÉUåcÉlÉÉiÉç ÌuÉUåcÉlÉxÉÇ¥ÉÉ sÉpÉiÉå cÉ.Mü.1/4

3. Yonidhavan– Triphala kwath, Dashamoola sidha kshir

4. Pichu dharana-Nishottara siddha tail pichu.

Oral preparation:-

Vati- Shankhavati, Shulhara vati. Churna- Hingvashtaka churna. Kwath- Devdarvyadi kwath. Asavarista- Dashamoolarishta. Rasayana-Bhallatakavleha.

Drug Discussion

g Discussion						
Drug	Latin	Family	Ras	Virya	Vipak	Karmukatwa
Name	Name					
Bilva	Aegle	Rutaceae	Kashay,Tikta	Ushna	Katu	Shothahar,Veda
	Marme-					nasthapan
	Ios					
Gambha	Gmelina	Verbenac	Tikta, Kashay,	Ushna	Katu	Vatshamak,Ved
ri	Arborea	eae	Madhur			anashamak
Patala	Stereospe	Bigininia	Tikta,Kashay	Ushna	Katu	Vatshamak,Ved
	rmum	ceae				anasthapan,Vaji
	Suaveolen					kar
	S					



Agnima ntha	Premna Mucronat	Verbenac eae	Tikta,Katu,Kasha y,Madhur	Ushna	Katu	Vatshamak
	а					
Shonya	Oroxylum	Bignonia	Madhur, Tikta, Kas	Ushna	Katu	Vatshamak,Ved
k	Indicum	ceae	hay			anashthapn
Shalipar	Desmodiu	Legumin	Madhur, Tikta	Ushna	Madhur	Vatshamak,Shot
ni	m	osae				hahar
	Gangaetic					
	um					
Prushni	Uraria	Legumin	Madhur, Tikta	Ushna	Madhur	Vatshamak,Shot
parni	Picta	osae				hahar,Vrushya
Kantaka	Solanum	Solanace	Tikta,Katu	Ushna	Katu	Vatshamak,Gar
ri	Surattense	ae				bhashay
						Sankochak
Gokshu	Tribulus	Zygophy	Madhur	Shit	Madhur	Vatshamak,Ved
r	Terrestris	llaceae				anasthapan
Bruhati	Solanum	Solanace	Katu,Tikta	Ushna	Katu	Vatshamak,Shot
	Indicum	ae				hhar,Vedanasth
						apan

Action of Dashamoola

Drug action mainly depends upon rasa, veerya, vipak, guna, karma and prabhav. Likewise, Dashamoola acts as vataghna, Vedanasthapan,shothahar for kashtartav in Udavarta Yonivyapada.

- When Dashamoola Yog Basti is given, Dashamoola gets absorbed and action takes place.
- Kashay, Tikta, Madhur rasa, guru snigdh guna ,ushna veerya, madhur- katu vipaka and vatanashak karma of Dashamoola acts on kashtartava by its Dravya Guna, and prabhava..
- It has been proved that Dashamoola has antiinflammatory, analgesic, and antipyretic action.

2. Discussion on Plan of work

- A. Inclusion and Exclusion criteria
- Diagnosed patients of Udavarta Yonivyapada were taken for Clinical Trial.
- Age group between 15-30 years
- Patients with chronic illness,Menorrhogia,any uterine pathology fibroid, adenomyosis, endometriosis etc were excluded.

B. <u>Drug Quantity</u>

Drug quantity to each patient was decided according to pilot study. Patients those were treated with yog basti were given 450 ml of niruha and 60 ml of anuvasana whereas, patients treated with kshirpan were given 250 ml of Dashamoola sidha kshir.

C. <u>Route of drug administration</u>

Patients those were treated with yog basti were given niruha and anuvasana basti through anal route whereas, patients treated with Dashamoola kshirpan were administered orally.

D. <u>Formulation</u>

Dashamoola helps in the breakdown of vitiation of vata dosha thus, changing the direction of apana vayu from pratiloma to anuloma.

E. <u>Follow up examination</u>

Follow up taken every 1st and 5thday of three menstrual cycles which helped in assessment of reduction of symptoms according to gradations.

1. <u>Disscussion on observation</u>

For purpose of clinical study, patients were enrolled according to assessment criteria and were divided into two groups i.e. Group A and Group B. Detail clinical examination , informed consent, lab investigations were done and patients enrolled in group A were treated with Dashamoola yog basti per rectally with 450ml of niruha and 60 ml of anuvasana, and patients enrolled in group B were treated with Dashamoola sidhakshir with 250ml orally, upto three menstrual cycle and observed for any side effects.

> <u>Age</u>

According to age wise distribution, incidences of Udavarta Yonivyapada is more in the women of 21-25 years.

The reason behind this might be fast life with stress also due to social, economical reasons etc.



\geq Prakruti

In 60 patients, according to prakruti wise distribution, Udavarta Yonivyapada is seen in 46.66% of patients having vata-pitta prakruti, while 33.33% of patients with vata-kapha prakruti.As Udavarta Yonivyapada is Vata dosha dominant vyadhi, incidence is more in vata-pitta and vatakapha prakruti.

\triangleright According to the following assessment <u>crite</u>ria-

Severity of pain-

Considering the above criteria,96.7% (29 cases) patients from group A and 86.7% (26 cases)patients from group B found relief.

Duration of pain-

Considering the above criteria,96.7% (29 cases) patients from group A and 96.7% (29 cases) patients from group B found relief.

Artava Pramana-

Considering the above criteria,90%(27 cases) patients from group A and 86.7% (26 cases)patients from group B found relief.

\triangleright Artavasrava Avadhi-

Considering the above criteria,96.7% (29 cases) patients from group A and 80%(24 cases) patients from group B found relief.

Shrama- \triangleright

Considering the above criteria,93.3% (28 cases) patients from group A and 83.3% (25 cases) patients from group B found relief.

Janu, Vankshan, Katishoola-

Considering the above criteria,90%(27 cases) patients from group A and 80% (24 cases)patients from group B found relief.

According to assessment criteria significant role of vatashamak Dashamoola yog basti was seen more as compared to Dashamoola kshirpan.

CONCLUSION IV.

According to statistical analysis, observation and result drawn, the conclusion is,

Udavarta Yonivyapada is more commonly observed in,

21-25 years of age group of patients.

Vata-Pitta and Vata-Kapha prakruti patients.

Dashamoola yog basti and dashamoola sidha kshirpan showed -

Severity of pain-

96.7%(29 cases) patients from group A and 86.7% (26 cases)patients from group B found relief.

Duration of pain-

96.7% (29 cases) patients from group A and 96.7% (29 cases) patients from group B found relief. \triangleright

Artava Pramana-

90%(27 cases) patients from group A and 86.7% (26 cases)patients from group B found relief.

Artavasrava Avadhi-

96.7% (29 cases) patients from group A and 80%(24 cases) patients from group B found relief. <u>Shrama-</u>

93.3%(28 cases) patients from group A and 83.3%(25 cases) patients from group B found relief.

Janu, Vankshan, Katishoola- \geq

90%(27 cases) patients from group A and 80% (24 cases)patients from group B found relief.

 \triangleright No any adverse reaction occurred during and after study.

Hence, in the treatment of Udavarta Yonivyapad Dashamoola basti yog and Dashamoola sidha kshirpan both are effective but comparatively, Dashamoola yog basti gave better results.

BIBLIOGRAPHY

- Dr. Ganesh Krushna Garde. Sarth Vagbhata. [1]. Varanasi : Chaukhambha Surabharati Prakashan; Reprint 2012. Vd.
- Vd. Ya. Go. Joshi. Charak Samhita. Khanda [2]. Pahila. Pune : Vaidyamitra Prakashan ; Reprint 2008.
- Vd. Ya. Go. Joshi. Charak Samhita. Khanda [3]. Dusra. Pune : Vaidyamitra Prakashan ; Reprint 2005.
- [4]. Kaviraj Ambikadutta Shastri. Sushrut Samhita Purvardha. 12th Edition. Varanasi : Chaukhambha Sanskrit Sansthan ; Reprint 2001.
- [5]. Kavirai Ambikadutta Shastri. Sushrut Samhita Uttartantra. 14th Edition Varanasi : Chaukhambha Sanskrit Sansthan ; Reprint 2001.
- Vd. Brahmananda Tripathi. Sharangadhar [6]. Samhita with Dipika Hindi commentry Pratham Khanda, Chaukhambha Surbharati Prakashan, Reprint 2011
- Vd. Brahmananda Tripathi. Sharangadhar [7]. Samhita with Dipika Hindi commentry Chaukhambha Madhyam Khanda, Surbharati prakashan, Reprint 2011
- [8]. Laxmipati Shashtri. Yogratnakar with Vidvotini Hindi commentry, Varanasi. Chaukhambha Prakashan; Reprint 2004

DOI: 10.35629/7781-0704546564 | Impact Factor value 7.429 | ISO 9001: 2008 Certified Journal Page 563



- [9]. Shri. Brahma Shankar Mishra and Shri Rupalalji Vaisya. Bhavaprakash. 11th Edition. Varanasi : Chaukhambha Sanskrit Bhavan ; Reprint 2007
- [10]. Vd. Ambika Dutta Shashtri. Bhaishajya Ratnavali with Vidyotini Hindi commentry. 17th Edition. Varanasi : Chaukhambha Sanskrit Santhan; Reprint 2004.
- [11]. Vd. Jaymini Pandey. Harit Samhita. 1st
 Edition. Varanasi : Chaukhambha
 Vishwabharati ; Reprint 2010.
- [12]. Vd. Venkatasubhramania Shastri. Bhela Samhita. Reprint 1977.
- [13]. Dr. Guru Prasad Sharma and Prof. Priyavrata Sharma. Kaideva Nighantuh. 2nd Edition. Varanasi : Chaukhambha Orientalia ; Reprint 2006
- [14]. Pt. Bhisagacharya Harishashtri Paradkar Vaidya. Ashtanga Hriday. Varanasi ; Chaukhambha Prakashan : Reprint 2000.
- [15]. Dr. Shivprasad Sharma. Ashtanga Sangaraha. 3rd Edition. Varanasi : Chaukhambha Sanskrit Pratishthan ; Reprint 2012.
- [16]. Acharya Narendranath Shashtri. Madhav Nidan. 1st Edition. Varanasi : Motilal Banarasidas Prakashan ; Reprint 2009
- [17]. Prof. Premavati Tiwari. Ayurvediya Prasutitantra Evam Strirog Vol. 1. 2nd Edition Varanasi : Chaukhambha Orientalia ; Reprint 2011
- [18]. Prof. Premavati Tiwari. Ayurvediya Prasutitantra Evam Strirog Vol. 2. 2nd Edition. Varanasi : Chaukhambha Orientalia ; Reprint 2012
- [19]. Prof. Dr. A.P. Deshpande, Prof. Dr. R.R. Jawalgekar, Prof. Dr. Subhash Ranade. Dravyaguna Vidnyan Part 1 and 2. 5th Edition. Pune. Anmol Prakashan ; Reprint 2008.
- [20]. Vd. Rajendra Deshpande, Vd. Shivaji Vahval. Sharir Kriya Vidnyan. Part 1. 4th Edition. Ahmednagar : Shantanu Prakashan ; Reprint 2006
- [21]. Ayurvedic Pharmacopoeia of India Part 1. Vol- 3. 1st Edition. New Delhi. Controller of Publications Civil Lines
- [22]. D.C Dutta. Textbook of Gynaecology. 5th Edition. Kolkata. New Central Book Agency (P) Ltd.; Reprint 2009.
- [23]. Jeffcoate Principal of Gynaecology. 5th
 Edition. New Delhi : Jaypee Publisher Ltd ;
 Reprint 2001.
- [24]. Dr. Krishna Garg. B.D Chaurasia Human Anatomy Vol. 2. 4th Edition. New Delhi :

CBS Publishers and Distributors ; Reprint 2006.

- [25]. V. G. Padubidri, Shirish N. Daftary. Howkins and Bourne Shaw's Textbook of Gynaecology. 12th Edition. New Delhi : B.I. Churchill Livingstone Pvt. Ltd. ; Reprint 2001
- [26]. Mahajan. B.K Method in Biostatistics. 5th Edition. New Delhi : Jaypee Publication ; Reprint 2003.
- [27]. Prof. C.S Dawn. Textbook of Gynaecology and Contraception. 13th Edition. Kolkata : Dawn Books ; Reprint 2001
- [28]. <u>www.pubmed.com</u>
- [29]. <u>www.google.co.in</u>
- [30]. en.wikepedia.org/wiki